

Lockheed Martin Human Type Target System

Conceptual Design

Team 7

Joe Nowicki

Kraig Williams

Daniel Kozell

Raymond Lessig

<u>Advisor</u>

Dr. Patrick Hollis



11 October 2016

Introduction and Background

- Lockheed Martin is designing a Human Type Target System for training Law Enforcement and Military personnel as a part of their Urban Operations Training System.
- Lockheed Martin is currently purchasing a competitor's product for use
- This product does not meet their standards for realism or durability
- Lockheed Martin has a basic design concept for their design

Need Statement

"Lockheed Martin's current human type target system is incomplete and requires further design for manufacturability and durability."

Goal Statement

"The goal of this project is to revise a prototype human type target system, that falls when hit with a series of lethal shots, and take it to a production-ready-state."

Current Solution





Figure 1 Joe Nowicki

Current Design



Joe Nowicki

Main Design Components

- Target body
- Impact sensors (x6)
- Interface plates (x2)
- Latch mechanisms (x2)
- Stand with 2 ft x 2 ft base plate

Gantt Chart




Figure 3

Constraints

- Perform at least 1000 drops before failure
- Ricochet averse
- Moveable by 1 person
- Max 2 ft x 2 ft base plate
- Capable of withstanding impacts from 7.62 mm, 5.56 mm, and airsoft BB rounds
- Operable in a variety of environmental conditions

Constraints Continued

- Target prices batches of 100
 - Interface plate \$50.00 each
 - 2x4 interface adapter \$25.00
 - Stand \$70.00

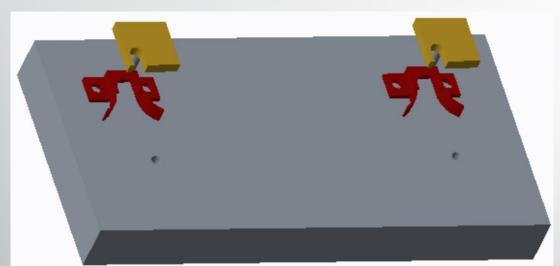
House of Quality

			\triangle	\triangle	\wedge	\wedge	1		\wedge
Customer Requirements	Priority	Weight	Interchangable Parts	Sensor Protection	Stand Design	Material	Ease of Production	Ease of Assembly	Size of Stand
Performance	5	3		9	9				
Ease of Repair	4	3	9		3	9		9	1
Stability	5	9			9				9
Environmental Adaptivity	3			3		9			
Manufacturability	4	1	9		3	3	9	9	1
Cost	4	1	9		3	9	3	3	3
Mobility	3	9			3			9	9
Safety	5	3		3	9	9			1
Bullet Resistant	5			9	3	9			
Durability	4	1		3	3	9			1
Priority		3	5	3	3	5	3	4	2
Absolute Weight		20	27	27	45	57	12	30	25
Relative Weight		60	135	81	135	285	36	120	50
Relative Importance		5	2	4	2	1	7	3	6

Customer Requirements	Priority	Weight	Interchangable Parts	Sensor Protection	Stand Design	Material	Ease of Production	Ease of Assembly	Size of Stand
Priority		3	5	3	3	5	3	4	2
Absolute Weight		20	27	27	45	57	12	30	25
Relative Weight		60	135	81	135	285	36	120	50
Relative Importance		5	2	4	2	1	7	3	6

Figure 5

Figure 4





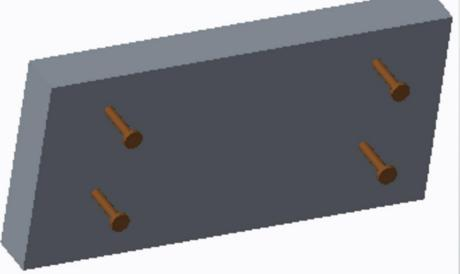


Figure 6

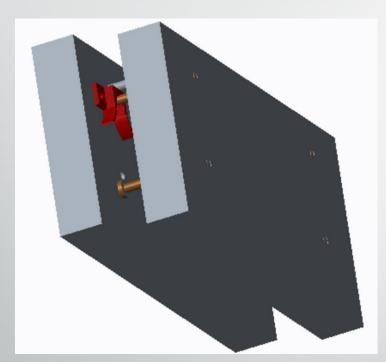


Figure 8

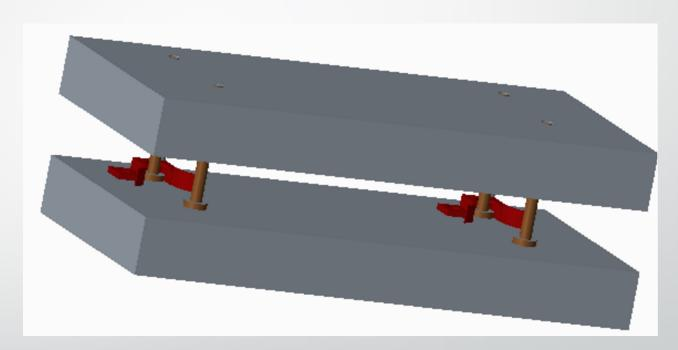
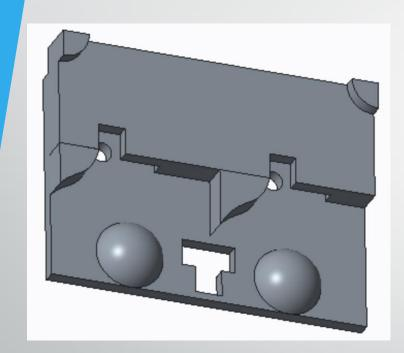


Figure 9

Joe Nowicki



Joe Nowicki

Figure 10

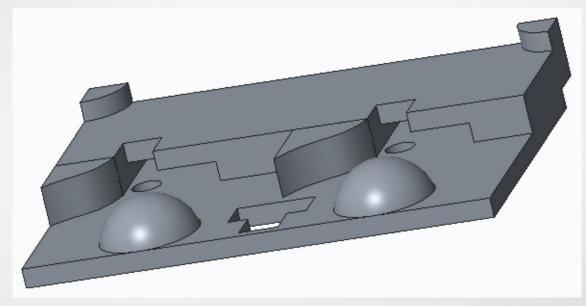


Figure 11

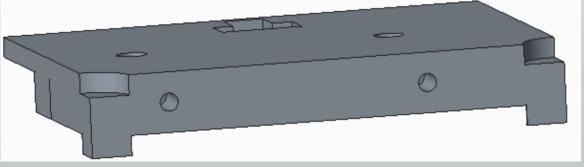


Figure 12

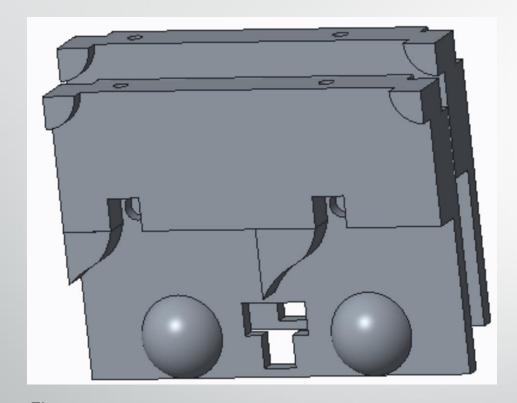


Figure 13

Figure 14

Next Steps

- Select interface plate design
- Research materials
- Prototype concepts
- Continue model testing
- Design website

Summary

- Needs statement
- Goal statement
- Current solution
- Constraints
- House of quality
- Conceptual designs